

# Al National Staratgy 2021



MG (Ret.) Professor
Isaac Ben Israel
Director of the Blavatnik
Interdisciplinary
Cyber Research Centre
Tel Aviv University

9 March 2021

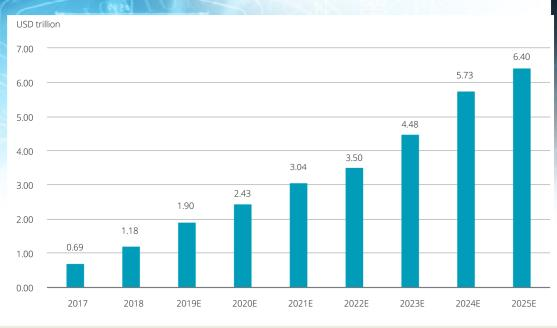








## **Forecast of global AI market Size**





Al-derived global market is likely to see phenomenal growth and achieve a market value of over \$6 trillion by 2025 and a CAGR of 30% from 2017 to 2025

Source: <u>Deloitte</u> (2019)



## Forecast of global AI market Value



Al-derived global market is likely to see phenomenal growth and achieve a market value of over \$6 trillion by 2025 and a CAGR of 30% from 2017 to 2025

Forecasts of **direct revenues** for the global **AI market** (software, hardware & services) range between \$260°-\$730° billion by 2027. CAGR from 2020-2027 is estimated by 17%°-42%°





- a. <u>National Vision</u>: Empowering Israel as a scientific-technological power from an economic and social security perspective, and ensuring the future and national strength of the State of Israel as a secure, open, democratic and knowledge-based society.
- **b.**Objective: To position Israel as one of the top five countries in the world within the next five years.



# **Al National Initiative**



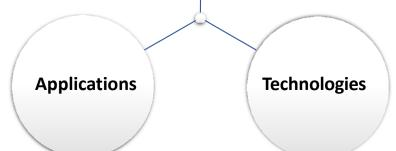
## Government

### **Government Axis**

- Inside Government
- Industry-Academy
- Education and training
- Academic research centres
- Ethics, regulation, legislation and law
- Cyber in the AI era

### **Applications Axis**

- Health and medicine
- Transportation
- Financial system
- Agriculture
- Security



### Technologies Axis


- Machine Learning+Data Science
- IoT and sensors
- Robotics & Autonomous systems
- Networked Distributed Intelligence
- Computing power (classical and Quantum)

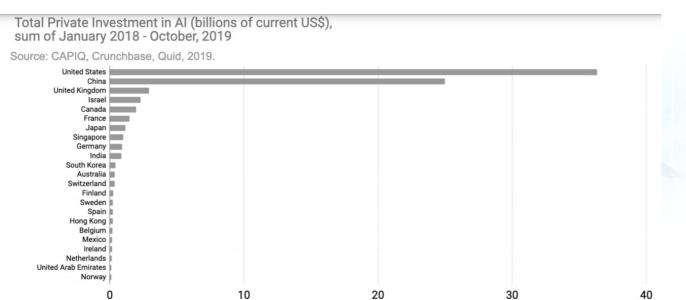


# **Cyber Threat: The Dark Side of computerization**



"There is no dark side of the moon really. Matter of fact it's all dark." Pink Floyd

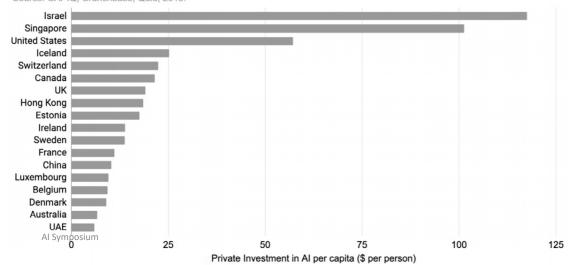






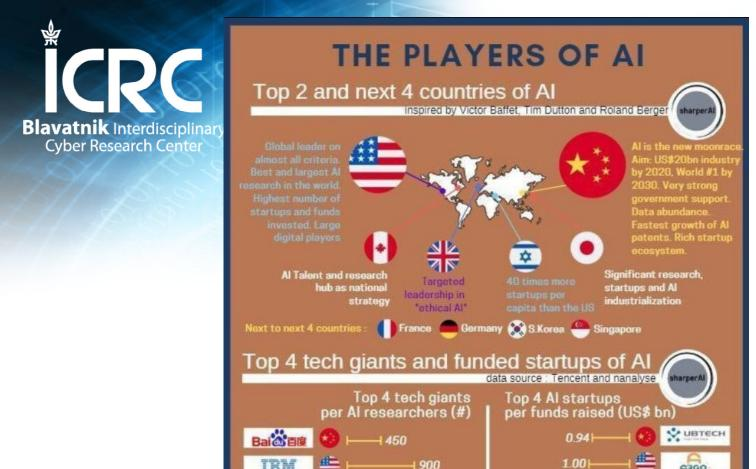
Total Private Investment in AI (billions of current US\$)

Private Investment in AI startups in per capita terms (\$ per person), 2018 Source: CAPIQ, Crunchbase, Quid, 2019.



9 March 2021

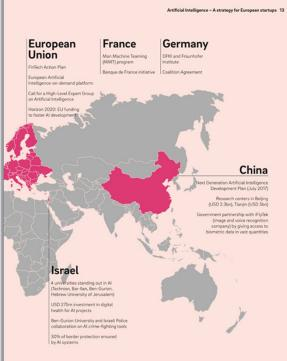
7



Microsoft

Google





3.11

1.01+

11000

1400

**一**商品

CAITUOT ED



			Implementation				Innovation		Investment	
			Post of the state			The Market of the Control of the Con				
				Š			·	Tu <sub>oli</sub> .		
		The Global AI Index	Jugger 1	TO WEST	Ne de la constant de	A Post of A	, do, do, do, do, do, do, do, do, do, do	, de la companya de l	S me commo	, do so
		<b>‡</b>	<b>‡</b>	<b>‡</b>	<b>‡</b>	<b>‡</b>	<b>‡</b>	<b>‡</b>	<b>‡</b>	<b>+</b>
1	l	United States of America	100	100	51.8	100	99.7	72.3	100	100
2	2	China	19	86.3	86.5	58.8	100	91.4	43	62
3		≝≝ United Kingdom	38.1	64.2	71.4	37.3	22	67.4	19.5	40.4
4	,	[●] Canada	28.9	69	60	33.6	20.7	91	15.2	37
5	;	<u> </u>	36.7	60.1	54.3	30.9	25.5	7.4	31.2	36.9
6	;	<u> </u>	25.1	73.1	73.2	35.4	21.5	77.5	8.1	36.2
7		The Netherlands	33.7	76.1	79.2	25.7	25.1	52.1	4.6	35.5
8	3	South Korea	18.3	81.7	24.8	19.4	82.7	79.4	4.3	35.4
9	)	France	26	69.9	77.5	24.6	21.8	84.4	9.1	34.5
1	0	Singapore	40.7	85.3	19.1	22.8	19.1	64.7	14.6	34.2
1	1	<b>:</b> = Finland	24.4	63.4	82.6	28.6	19	89.4	5.3	33.7
1	2	<b>□□□</b> Ireland	30.5	81.1	86.5	16.5	25.7	15.7	4.2	32.4
1	3	<b>*</b> ⊙ Australia	25.2	57.7	64.7	25.7	35	63.8	7.4	32.3
1	4	● Japan	12.2	75.9	59.4	31.8	25.5	62.4	9.3	31.8
1	5	Sweden	26.4	69.4	65.3	25.2	20.5	34.4	4.9	30.3
1	6	Al Symposium    Denmark   tortoisemedia.com/intelligence/global-ai/	25.2	64.8	77.5	20.1	14.9	59.6	4.2	29.6

9 Marc